

Wed 6/9

ABC.d

F00D

SPIKE

In the series oper to make an extraordi

Weather: PM Edition

**Criminal Minds** 

16 CSI: Crime Scene Investigation

**Criminal Minds** 

	ust use octopus, duck e meal in three rounds	and animal crackers s of competition.	MFD HGTV · 72	5:29:03	
5:30 pm	l 6:00 pm	6:30 pm	7:00 pm	7:30 pm	
Eyewitness News		ABC World News	Jeopardy!	Eyewitness Ne	
50 Cutest Chi	Keeping Up With Th	ne Kardashains	Keeping Up Wit	Keeping Up Wit	
Find Your Style	Color Correction	House Hunters	House Hunters	House Hunters	
Chopped		Chopped		Chopped	





Weather Center

1,000 Ways To Die

Find Shows List



The Big Bang Th ... 1,000 Ways To Die

# **DVR Quick Reference Guide**





In the series opener, four chefs must use octopus, duck and animal crackers make an extraordinary three-course meal in three rounds of competition.



lad CIO		1 5 00			11017 12	5.29.03
led 6/9		I 5:30 pm	l 6:00 pm	l 6:30 pm	l 7:00 pm	l 7:30 pm 🔠
BC.d	07	Eyewitness News		ABC World News	Jeopardy!	Eyewitness Ne
!	09	< 50 Cutest Chi	Keeping Up With Th	e Kardashains	Keeping Up Wit	Keeping Up Wit
GTV	10	< Find Your Style	Color Correction	House Hunters	House Hunters	House Hunters
טוע	10			Chopped		Chopped
OOD	11	Chopped				The Big Bang Th
WC	13	< Weather: PM Editi	on	Weather Center		1,000 Ways To Die
PIKE	16	CSI: Crime Scene In	vestigation	1,000 Ways To Die	Criminal Minds	Criminal Minds
PINL			Criminal Minds			ROUT
N	17	Criminal Minds		GUIDE A	TV CH	OW RATINGS
				Find Shows Soi		

# Digital Cable the way it was meant to be

It's time for you to discover digital cable the way it was meant to be—with convenience, variety, and control. Search fast. Save time. Record programs with ease. Find the shows you want to watch when you want to watch them. It's time to engage your television viewing experience and enjoy every minute you spend watching TV.

#### **Time Grid**

Passport Guide's easy-to-use Time Grid helps you find shows in seconds. Just press the GUIDE button on your remote to view at least 90 minutes of programming at a glance. Use the arrow buttons to navigate the grid.

Press GUIDE again to find shows by title, keyword, channel, or theme. Press the A button to sort by favorites, only programs in spectacular HD, or from custom-made lists with all the channels you like. It's that easy.



Press GUIDE twice to search

#### **Find Shows**

Find what you want to watch fast. With just two clicks of your GUIDE button, you can search for shows by title, keyword, channel, or theme to find programs about your favorite actor or topic. You can also find a list of your recorded shows.

#### Info Banner

Press the INFO button once to get information about the program you are currently watching.



Press INFO once



Select 'Theme' from Find Shows

#### **Themes**

Find shows by themes like Series and Specials, Movies, Sports, Lifestyle, and more. Press SELECT/OK to search subthemes. Arrow right to navigate the list.

#### **Browse**

Press the INFO button twice to get a brief program description. Use the arrow buttons to browse other channels and times without leaving the show you're currently viewing.



Press INFO twice to browse



Press INFO from the Time Grid

#### Program Info

From the Time Grid, press INFO to access the Plot Summary, Cast & Crew, and You Might Like options. From the Cast & Crew list, you can view actors and even schedule DVR recordings.

#### General Settings

Press SETTINGS and A to personalize your television experience. Adjust My Preferences, Parental Controls, Timers, Purchase Locks and PINS, and more.



Press SETTINGS and A to personalize

## **DVR**

DVR¹ puts you in control. Pause live television. Rewind and replay programs in an instant. With DVR, you can build your own personal library of programs, movies, sports, and more to watch on *your schedule*.



With DVR, you can pause live TV, show an instant replay, and even rewind or fast-forward programming.



Set your DVR to record a show or an entire series right from the Time Grid. Press REC on your remote to record.



Press the LIST button to access your recorded shows. Press SELECT/OK to play a program. Press A to group titles and press INFO for group options.



Lost & Found lets you recover<sup>2</sup> a deleted show from the list. You can also see why a program did not record. Press LIST from Recorded Shows to access Lost & Found.



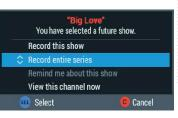
Pause Live TV

Instant Replay

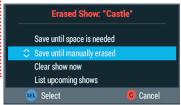
Fast-Forward (3 Speeds)

Rewind (3 Speeds)

Return to Live TV





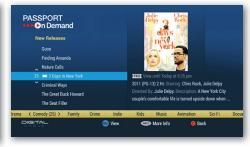


### **Video on Demand**

Enjoy TV shows, movies, and more! On Demand\* gives you the convenience to enjoy TV on your schedule without ever having to leave the comfort of your couch.







Press MENU once to access categories such as Movies On Demand from the Quick Menu. Or you can press the On Demand button on your remote or simply tune directly to the On Demand channel.

On Demand movies are grouped by categories. You can order HD movies, new releases and more. Select My Saved Programs to view recently purchased movies and shows.

Find a movie in seconds by navigating with the left and right arrow buttons to choose a subcategory or genre. Then use the up and down arrow buttons to choose a title. Press INFO for more information. Press B to buy. Press PLAY to play a preview.

<sup>\*</sup> On Demand not available in all areas. HD movies require HD settop and HD television.

